RealGraph: User Interaction Prediction at Twitter

Krishna Kamath, Aneesh Sharma, Dong Wang, Zhijun (ZJ) Yin Twitter, Inc.

@krishna_kamath @aneeshs @dongwang218 @zjyin



User Interactions at Twitter





If only Bradley's arm was longer. Best photo ever. #oscars









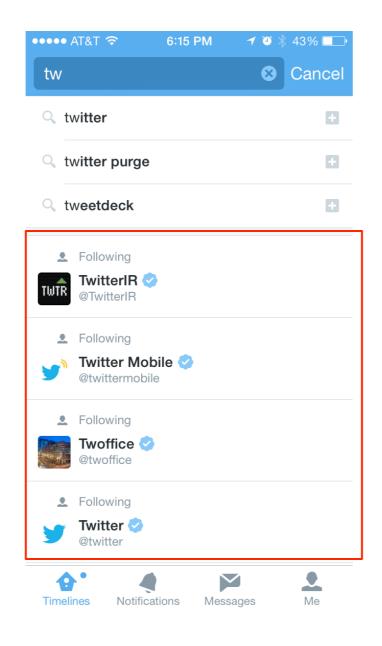


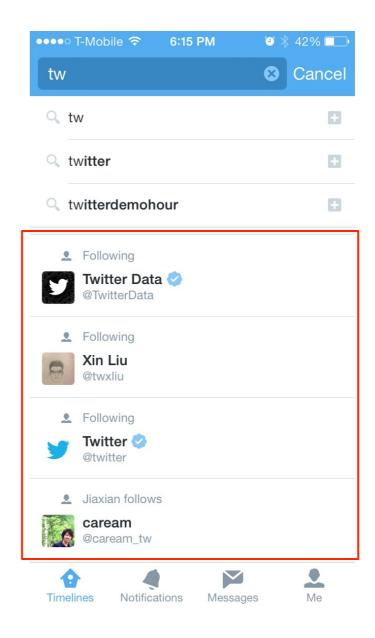






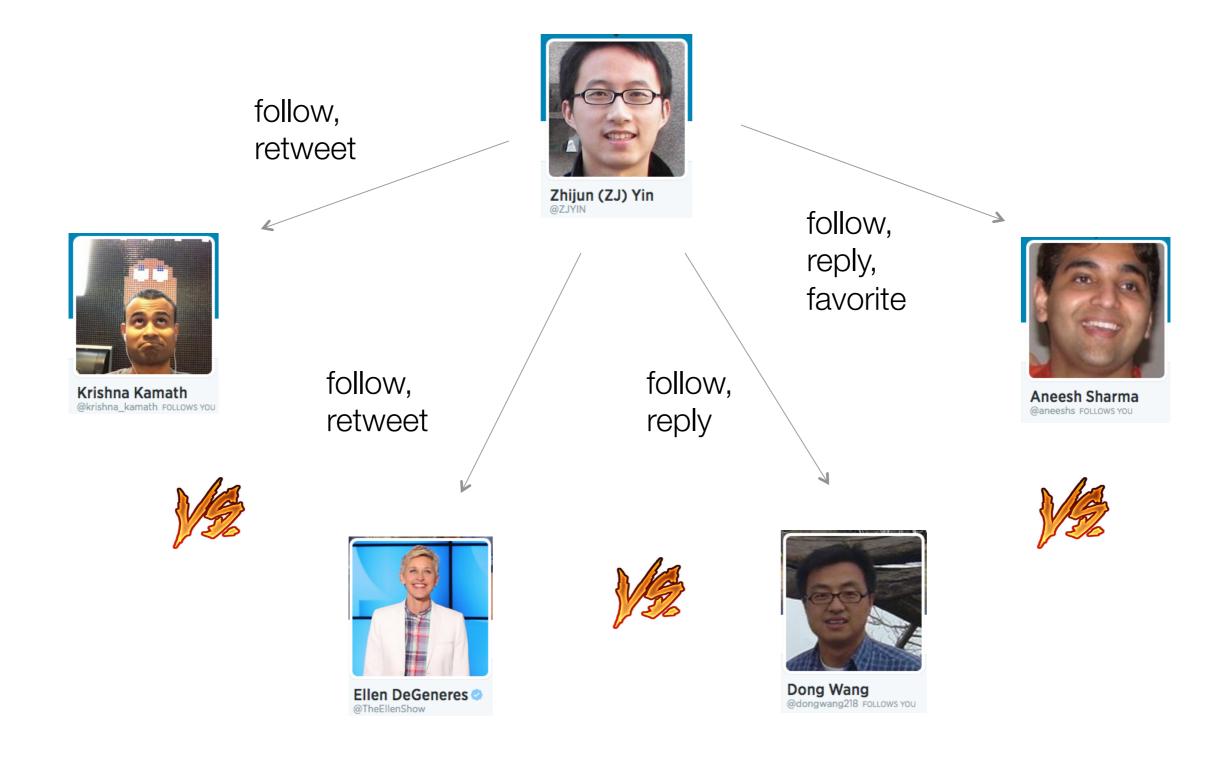
Directed Interaction Strength Estimation











How to compare the directed interaction strength?

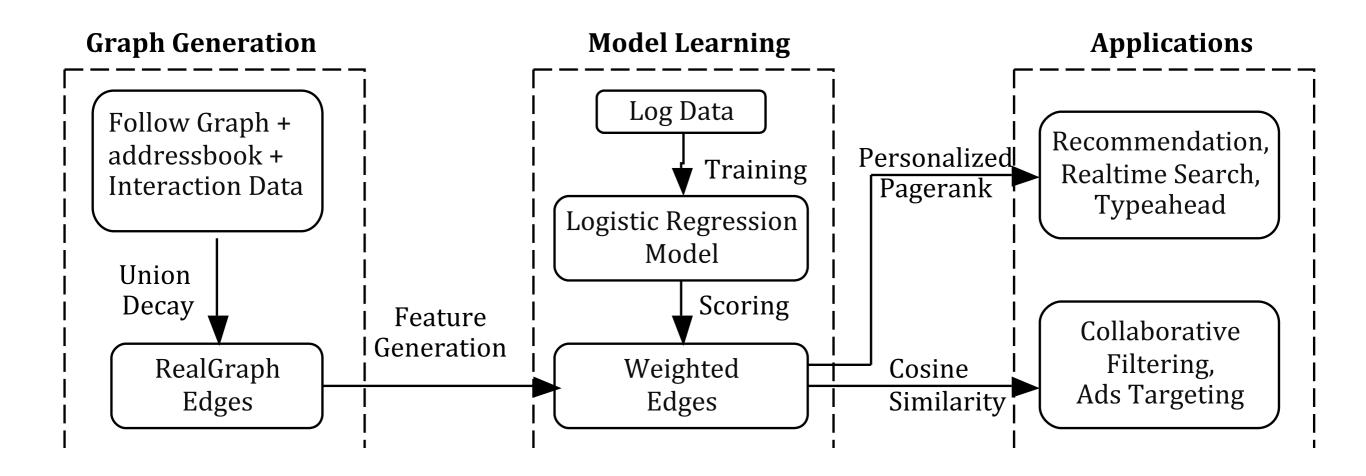


User Interaction Prediction

- Given a user pair (u, v), PREDICT whether there is any interaction from u to v in the future.
- The probability of directed interaction is considered as the connection strength.



RealGraph Framework





Real Graph Edge based Features

- Follow types
- Interaction types
- Interaction diversity
- Graph closeness: # common neighbors in the graph
- Topic based similarity



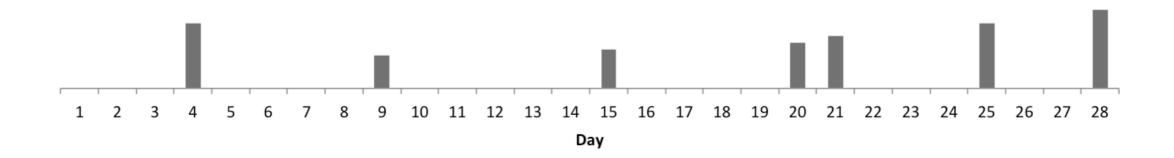
Interaction based Features

- Visible Interactions
 - A replies/retweets/favorites B's tweet
 - A mentions B
 - A messages B
- Implicit interactions
 - A clicks on B's tweet
 - A visits B's profile page



Interaction based Features

- Non-zero days: the number of days when such an interaction happens
- Mean and variance: the mean and variance of interaction counts (computed over non-zero interaction days)
- Decayed count: a daily exponentially-decayed interaction count (EWMA)





Real Graph User based Features

- Country / Language
- User activity
 - # tweets, #retweets, # favorites
 - # follows, # followers
- User reputation
 - PageRank on the follow graph



Performance of Feature Groups

Feature group	AUC
Historical interaction ewma/mean	0.830
Historical interaction non_zero_days	0.849
Historical interaction diversity	0.849
User reputation	0.852
Graph closeness	0.853
Topic similarity	0.854
User activity	0.876
User country	0.877
Address book	0.877



User Survey

We'd love your help

Give us insight into your Twitter experience by taking a minute to answer a few questions.

Take the survey

14 days 10,982 responses

Below are ten people you follow. Please tell us how many Tweets from each person you find interesting.

@ZJYIN

- All or almost all of the Tweets
- Some of the Tweets
- A few or none of the Tweets

40% "All or almost all of the Tweets"

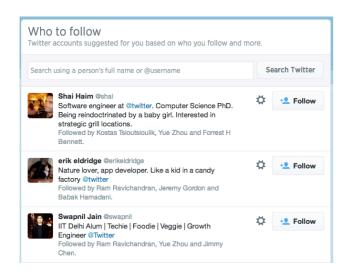
 \times

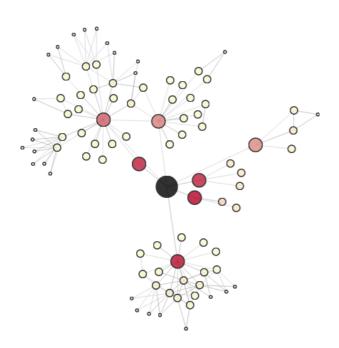
42% "Some of the Tweets"

18% "A few or none of the Tweets"



Applications









Who To Follow

User Similarity

Discover



Thank you! Q & A

zyin@twitter.com Zhijun (ZJ) Yin

